

Earthing Bonding clip for Cable Trays

Fast and tool-free equipotential connection solution, ideal for Basket and Perforated cable trays


ON BASKET CABLE TRAYS





TOOP ON PERFORATED CABLE TRAYS





- √ Quick and easy installation
- √ No tools required
- ✓ Qualified according to the standard EN 61439-1
- ✓ Fixing time approximated 5 times faster*

Than traditional methods compared to bolted solutions (clamp type)





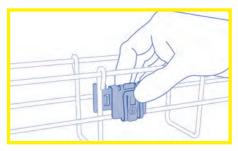
Earthing Bonding clip for Cable Trays



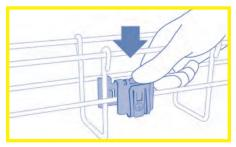


Туре	Part number	Item code	Pack.	Material	Capacity
Wired path Ø 3 to 5 mm	FCLIP6-10	7341982	40 pcs	Tinned Steel	6 to 10 mm ²
	FCLIP16-35	7341980	40 pcs		16 to 35 mm ²

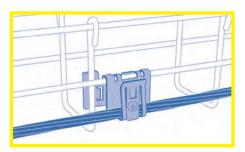
QUICK AND EASY INSTALLATION IN 3 STEPS WITHOUT ANY TOOL



Press FCLIP against the basket type cable tray.



Push it vertically until it has been locked.

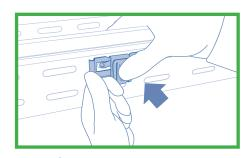


Insert the uninsulated earthing cable into the clip and lock.

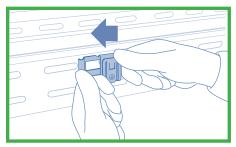


Туре	Part number	Item code	Pack.	Material	Capacity
Metal path thickness < 1.5 mm	NEW TCLIP6-10	7341983	30 pcs	· Tinned Steel	6 to 10 mm ²
	TCLIP16-35	7341981	30 pcs		16 to 35 mm ²

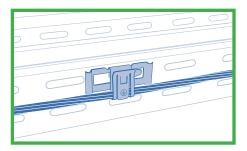
QUICK AND EASY INSTALLATION IN 3 STEPS WITHOUT ANY TOOL



Press TCLIP against the cable tray.



Push it laterally towards the left side until it has been locked.



Insert the uninsulated earthing cable into the clip and lock.



MECATRACTION

B.P.8 - 19231 POMPADOUR CEDEX - FRANCE

Phone: +33(0)5 55 73 89 89 - Fax: +33(0)5 55 73 32 21

Email: info@mecatraction.com www.mecatraction.com

